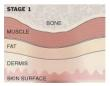
Salute RDX

The Salute RDX Mattress system provides alternating pressure therapy with micro low air loss to aid patients who are at risk of developing pressure ulcers or have existing stage 1, 2, 3, or 4 ulcers. Caregiver friendly, the Salute RDX is an affordable, therapeutic surface solution for any clinical care setting.

















Various top covers are designed and available to satisfy your individual requirement in terms of therapy, prevention and patient comfort.

Master Control Unit

- Dimension: (L)13.5"x (W)7.3"x (H)8.3"
- Weight: 7.1 lbs
- Rating Voltage: 110-120 volts
- Max Current: 0.2A max.
- Rating Frequency: 60Hz
- Cycle Time: 5,10,15,20 mins
- Static Function

- 3 in 1 alternation
- Min/Max Pressure: 12~47 mmHg +/- 6 mmHg
- Air flow rate: 6 liters per minute
- · Protection Type: Class I, Type BF
- · Low Pressure Alarm: Visual / Audio
- Power Failure Alarm: Visual / Audio
- Maintenance service LED indicator

Mattress Replacement

- Model No: Salute RDX
- Dimension: (L)80"x (W)36"x (H)10"
- Weight: 25.3 lbs
- Weight Capacity: 500 lbs
- · Cell Material: Blue Nylon with PU Coating
- Cell in cell design to stay inflated during power outage
- Cell Number: 18 cells
- Cover Material: Blue Nylon with PU coating finish
- Base Material: Black Polyester with PVC Coating
- CPR Quick Release System
- Cable Management System on bottom cover










Perfect for patients and caregivers



Nylon covered bottom cover for friction and noise reduction when raising bed's head pan




micro low air loss
for moisture
management



male 5.5 ft/154.3lbs mr

PRESSURE MAPPING

Salute RDX provides constant low pressure by redistributing the patient's profile over a greater area than a standard mattress.



 Interchangeable air cell design provides easy cleaning and minimizes the proliferation of bacteria

- The Salute RDX employs 8" air bladders with cell in cell design (4.5" of therapy, 3.5" of static air), to provide therapeutic alternating pressure and also allow the mattress to stay inflated in a power outage.
 - The Salute RDX replacement mattress can accommodate patient weights up to 500 lbs



 Modular design ensures ease of use and cleaning Salute RDX
is your partner
in prevention
and treatment
of pressure ulcers



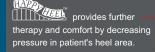
able management system keeps electrical cables off floor for caregiver and patient safety



CPR quick release system deflates the system within 20 seconds



Slimline pump design is unobstructive 8 adjustable comfort settings provide different levels of comfort depending on the patients therapy requirement.





Service LED and alarm indicator is a friendly reminder for advising caregiver to send back control unit to certified technician for annual inspection.

The Power Failure alarm warns in case of power outage.

3-in-1 alternating pressure covers 66% of patient's body (vs. 50% on 2 in 1 systems) to provide a more comfortable yet still effective therapy



Spring loaded hooks snap to fit your bed's footboard